Take on the role of a shop owner, pet owner and/or customer and discover the world of Dramatic PLAY from selling pets and pet products to grooming dogs, to visiting the grooming salon to bubble play and more. This pack is part of a growing bundle of Project Packs. I created this resource for the members of the Project PLAY membership as a tool to support them with daily PLAY in their homes.

Dog Grooming Salon

project pack - toddlers and preschoolers

In this resource you will find:

- 3 x Dramatic PLAY Ideas
 - 1 x Extension Idea
- A series of printable resources from walls that teach displays (word wall) to table learning resources to create a dramatic PLAY Milkshake Shop (desk cards).
 - A weekly PLAY Planner to plan out the week using these resources.

Our PLAY ideas in this pack are nothing new, they are simple, quick and easy play ideas to boost Science concepts, explore imaginative play (when set up as a dramatic PLAY centre) and help with nurturing the flow of PLAY (by having a project to investigate over time).

I hope this resource is helpful when boosting daily play and nurturing the flow of PLAY in your home. All PLAY activities shared by celebratePLAY & Project PLAY require adult supervision at all times.

Dog Grooming Solon about, erup,

project pack - toddlers and preschoolers

Hi there!! I'm Erin, teacher (EC and Primary), Mum (of 2), wife, smoothie obsessed, organisational nerd and soon to be your greatest PLAYmate...the one that will share:

- play ideas with you
- the one that will support you in creating play systems and play spaces that fit YOUR life
- the playmate that will celebrate the PLAY wins with YOU and
- the one that will empower YOU to totally rock this motherhood PLAY gig thing it's a REAL *thing* $^{\sim}$.

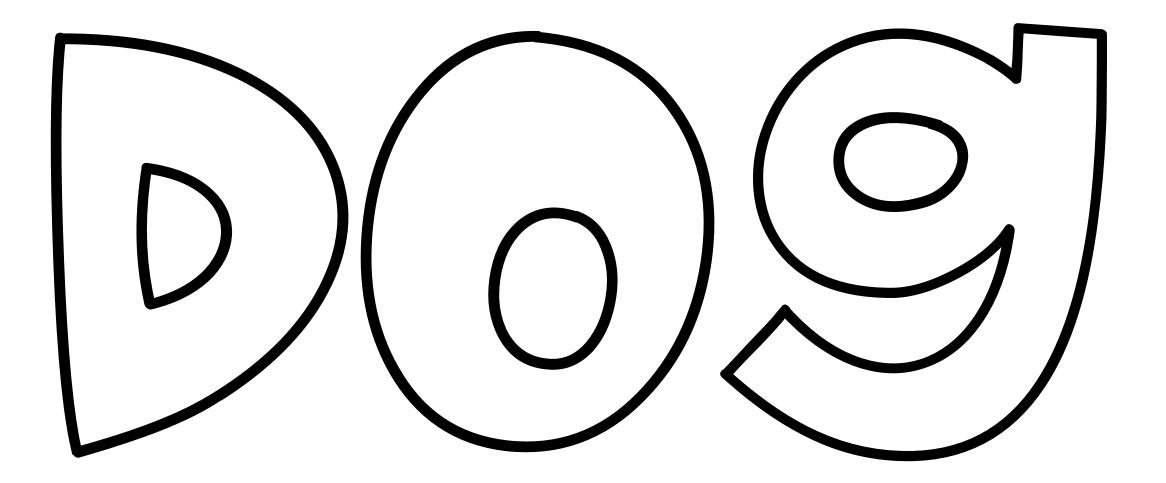
play notes

Thank you for becoming our newest, greatest PLAYmate by joining the Project PLAY membership.

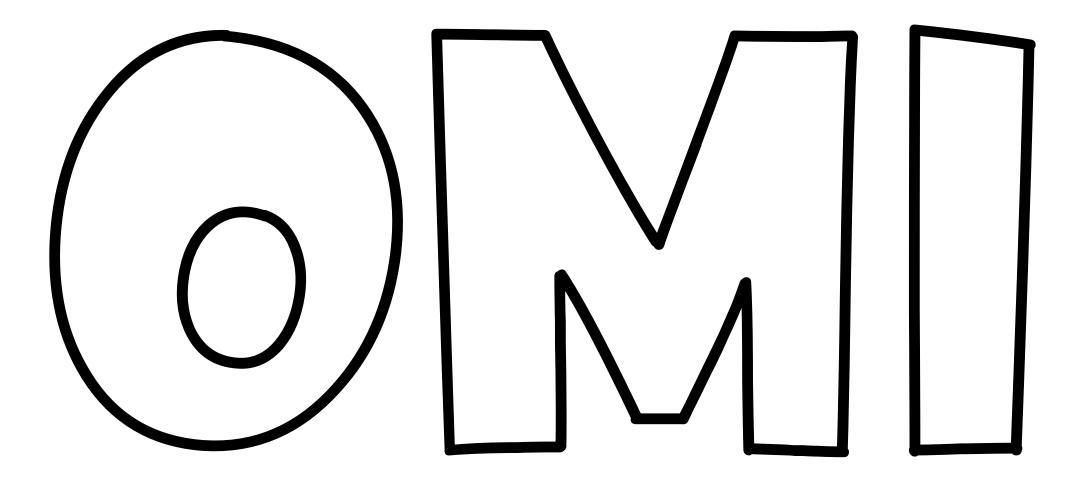
This Project Pack is for personal use only and is not to be sold, shared, redistributed in any form. If you love this pack as much as we do and would like your family and friends to have their own copy, please refer them to our website to join Project PLAY https://celebrateplay.com.au/project-play/

Follow us on the socials




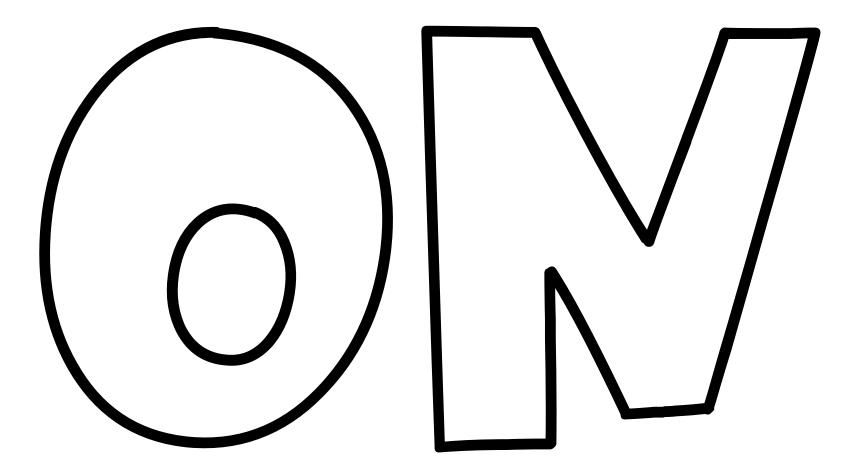


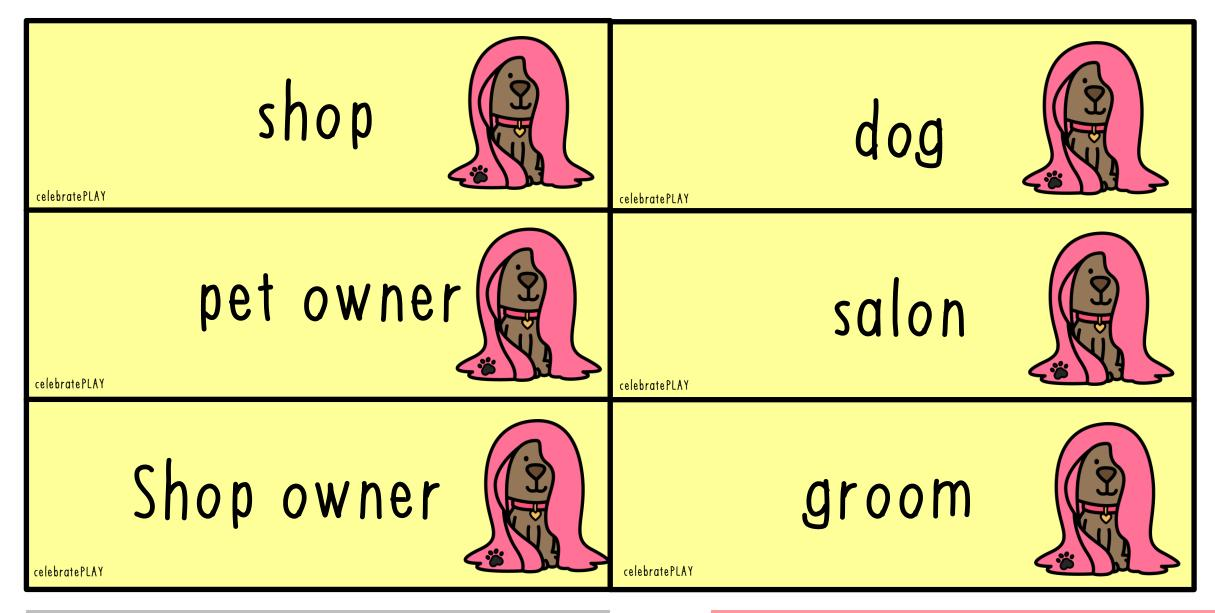






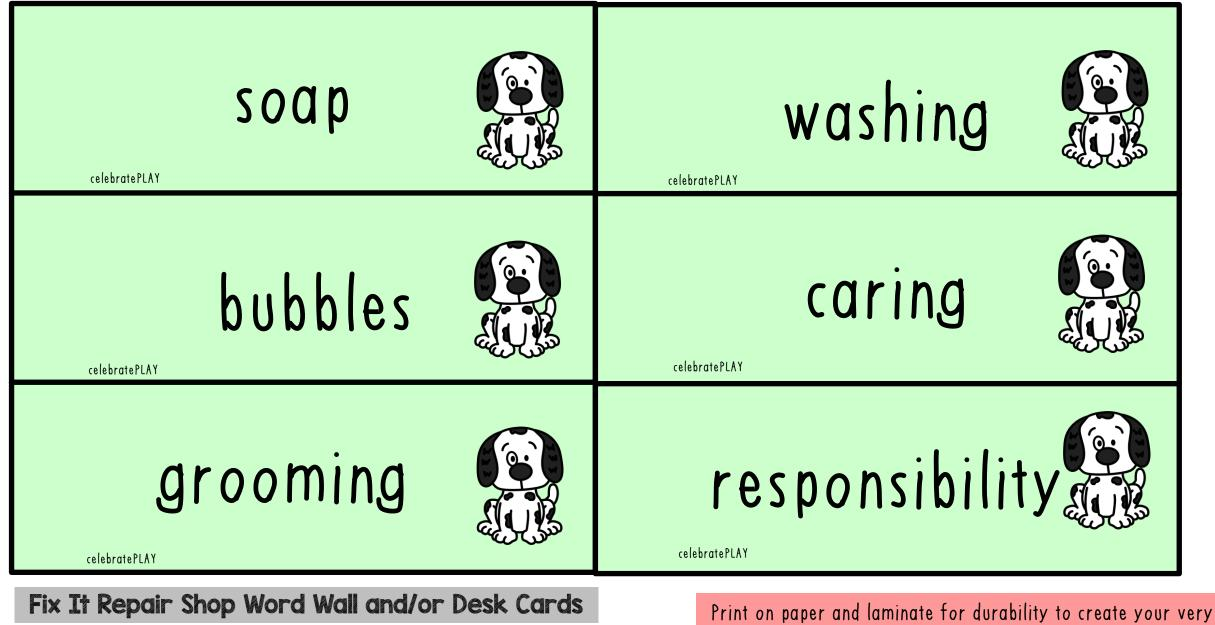







Fix It Repair Shop Word Wall and/or Desk Cards

Print on paper and laminate for durability to create your very own word wall or desk cards set.



own word wall or table card set.



Fix It Repair Shop Word Wall and/or Desk Cards

Print on paper and laminate for durability to create your very own word wall or table card set.


celebratePLAY	dog shampoo 😿
celebratePLAY	dog conditioner
celebratePLAY	sponge velebratePLAY

Fix It Repair Shop Wall and/or Desk Cards

Print on paper and laminate for durability to create your very own word wall or table card set.

Dog Grooming Salon #1

Dramatic PLAY



You will need:

- Empty containers for pretend dog shampoo and conditioner
 - Shop front (DIY store bought)
 - Wall Space
 - Pretend Bath
 - Pretend Soap Bar

METHOD

 Print resources and laminate for durability.
 Place word cards on a wall and place the shop front and/or table in front of the word wall.
 Set up soft toy dogs on display.
 4. Set up pretend bath
 5. And PLAY

You will need:

- Dramatic PLAY Dog Grooming Salon
 - Towel
 - Brush
 - Pretend Bath
- Dog Grooming Pretend Wash Supplies

METHOD

- Pretend to wash soft toy dogs in the bath using the shampoo and conditioner bottles and/or soap.
 - 2. Dry your dog with a towel.
 - 3. Brush your dog's fur.
- 4. Discuss washing and drying the dogs. Refer to the word wall/desk cards.
- 5. Take photos of the PLAY and add them to the word wall.
 - 6. Celebrate the PLAY



Dramatic PLAY



Dog Grooming Salon #3

An extension idea



You will need:

- Pretend Bath
 Water (be sure this is safe your child).
 - Towel
 - Plastic Toys

METHOD

- Put a shallow amount of water in the pretend bath.
- 2. Place a sponge and some plastic toys in the water and wash them.
- 3. Dry them with a towel and leave to air dry.
- 4. Discuss the similarities between washing the toys and washing the soft toy dogs.
- 5. Refer to the words on the word wall or desk cards.

Fix It Repair Shop #4

Dramatic PLAY



You will need:

- Bubble Wands
- Bubble blowing wands

METHOD

 Use the bubble wands and enjoy.
 Embrace the teaching moments by making connections to this learning experience and that of the dog grooming salon. Refer to the word wall and/or desk cards.

3. Take photos and celebrate these moments. .

Weekly PLAY Planner



Monday	Tuesday	Wednesday	Thursday	Friday	Saturday	Sunday
Morning	Morning	Morning	Morning	Morning	Morning	Morning
Afternoon						Afternoon
Evening	Evening	Evening	Evening	Evening		Evening

project pack - toddlers and preschoolers Science Detectives thank you to the following artists

Graphics and Fonts used: pb sturymocha, KG Blank Space Sketch, JR Skinny Pete and PondFreeMe



leih XX

All PLAY activities shared by celebratePLAY & Project PLAY require adult supervision at all times.